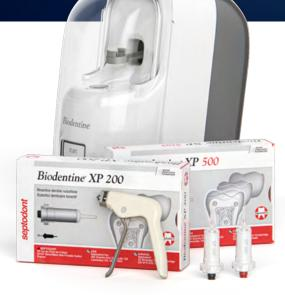


All Biodentine's science with the expect you expect

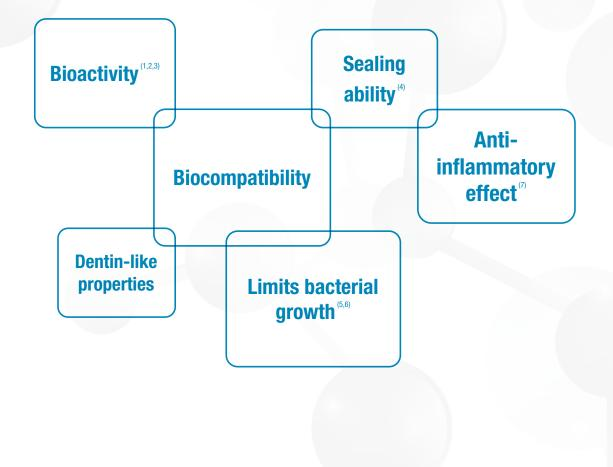


### Biodentine<sup>®</sup> XP


Your NEW dentin restoration system



800.872.8305 biodentinexp-en.ca Biodentine® is the first all-in-one biocompatible and bioactive crown-root dentin substitute with unique clinical properties.





















With Biodentine XP, your whole procedure from preparation to dispensing is made **easier**\*.

All-in-one cartridge: the cartridge contains both the powder and the liquid.

Direct placement in the tooth with the applicator.

Choice of volume: the cartridge is available in 2 formats (XP 200 or XP 500). You choose the quantity needed depending on the procedure and the depth of the cavity.



# A dedicated Applicator Gun **facilitating** all your procedures.

You can apply Biodentine XP directly in the tooth from the pulp to the top of the cavity, regardless how deep: with Biodentine XP, **the procedure is made easier & faster** as the same material is used as a Bio-Bulk Fill procedure.



### The Biodentine Mixer ensures an **easy and perfect mix**.

Biodentine has unique bioactivity & biocompatibility properties allowing a Bio Bulk-Fill approach by filling the cavity from the pulp to the top (final enamel restoration within 6 months).



### Biodentine XP, just 4 steps for a **new & easier** experience.



Activate by pushing the lever



Mix by pressing the button



Prime with 2 hands until product fills the nozzle



Dispense with 1 hand directly in the tooth (bend tip, if needed)

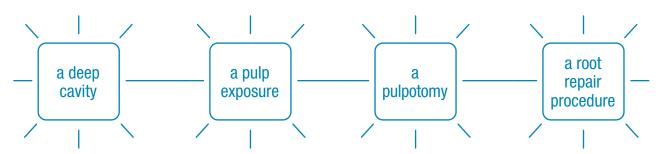


Scan the QR code with your smartphone to see the how-to-use video.

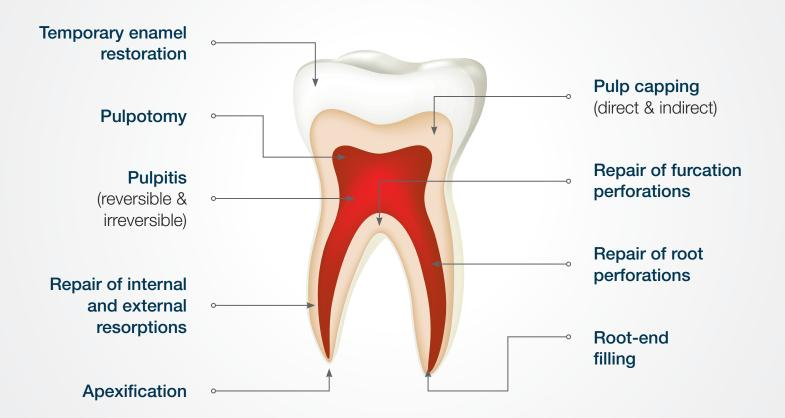


# Biodentine XP will provide you with an optimal **daily experience**.

Today, 1 patient out of 2 in your practice will come for:



The ease of use and multiple indications of Biodentine from the **crown to the root** will help you every day in treating your patients.





### References

Authors	Title	Journal	Year	Ref.
Nowicka A, Wilk G, Lipski M, Kołecki J, Buczkowska-Radlińska J.	Tomographic Evaluation of Reparative Dentin Formation after Direct Pulp Capping with Ca(OH)2, MTA, Biodentine <sup>™</sup> , and Dentin Bonding System in Human Teeth	Journal of Endodontics	2015	1
Gong V, França R.	Nanoscale chemical surface characterization of four different types of dental pulp-capping materials	Journal of Dentistry	2017	2
Costa F, Sousa Gomes P, Fernandes MH.	Osteogenic and Angiogenic Response to Calcium Silicate-based Endodontic Sealers	Journal of Endodontics	2016	3
Aggarwal V, Singla M, Yadav S, Yadav H, Ragini.	Marginal Adaptation Evaluation of Biodentine <sup>™</sup> and MTA Plus in "Open Sandwich" Class II Restorations	Journal of Esthetic Restorative Dentistry	2015	4
Özyürek T, Demiryürek EÖ.	Comparison of the antimicrobial activity of direct pulp-capping materials: Mineral trioxide aggregate-Angelus and Biodentine <sup>™</sup>	Journal of Conservative Dentistry	2016	5
Bhavana et al.	Evaluation of antibacterial and antifungal activity of new calcium-based cement (Biodentine) compared to MTA and glass ionomer cement	Journal of Conservative Dentistry	2015	6
Thomas Giraud, Charlotte Jeanneau, Charlotte Rombouts, Hengameh Bakhtiar, Patrick Laurent, Imad About	Pulp capping material modulate the balance between inflammation and regeneration	Dental Material	2019	7



**Biodentine XP 200** 

Box of 10 cartridges (refills)
 Item #01C0711



**Biodentine XP 500** 

Box of 10 cartridges (refills)
 Item #01C0721



### **Biodentine XP Applicator Gun**

Box 1 applicator gun
 Item #01C0730



**Biodentine XP Mixer** 

Box 1 mixer
 Item #01C0725



### **Biodentine XP Starter Pack**

- 1 Box of 10 Biodentine XP 200 Cartridges
- 1 Box of 10 Biodentine XP
  500 Cartridges
- 1 Biodentine XP Applicator Gun
- 1 Biodentine XP Mixer
  - Item #01C0701



### Septodont

205 Granite Run Dr., Suite 150 • Lancaster, PA 17601 • 800.872.8305 **biodentinexp-en.ca** 

